

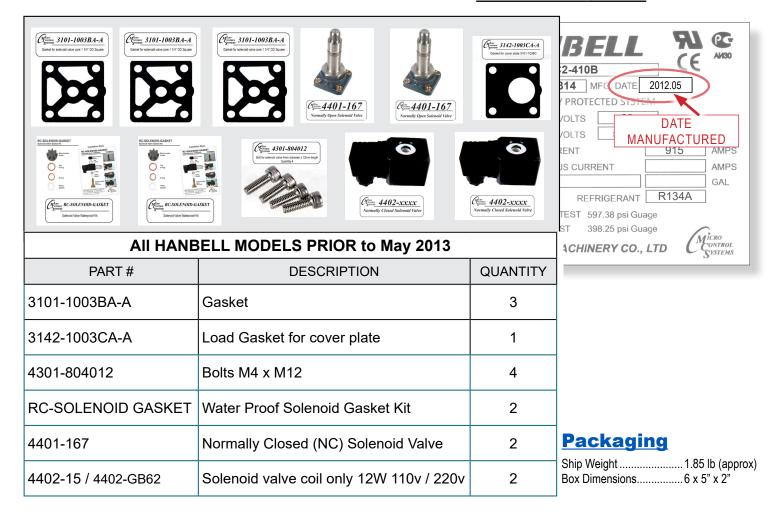


Revision 10-21-2021


RC-STEP CONVERT NO/NC

STEPLESS TO STEP CONVERSION KIT

(Used with Compressors Manufactured PRIOR to May 2013)



Supports the Solenoid configuration below:




25%, LOAD Solenoids - BEFORE CONVERSION


AFTER CONVERSION



<u>NOTE #1:</u> If the existing set up is using a **NORMALLY OPEN LOAD SOLENOID** - DO NOT USE THIS SOLENOID FOR AN UNLOADER. Use a supplied **NORMALLY CLOSED SOLENOID**.



NOTE #2: The Load Solenoid and existing gasket will be removed and replaced with a load gasket and Cap. The load gasket has a large hole allowing the oil to flow continuously to the slide piston chamber fully loading the compressor.



NOTE #3: Remove the existing 25% Unload Solenoid and remove the orifice plate. Re-install the 25% Unload Solenoid using a new gasket. Remove the 50% and 75% Unload Caps and gaskets. Install the new Solenoids with new gaskets.

Be mindful of the gasket orientation aligning the holes with the solenoid and casing.